

Combi oven

Project _______ Item _____ Quantity _____ FCSI section _____ Approval ______ Date _____

Convotherm maxx pro easyDial

10.2010+1 Shelves GN 2/1

- Electric
- Injection/Spritzer
- Disappearing door





Key features

- Natural Smart Climate[™] (ACS+) cooking methods: Steam, Combisteam, Convection
- Natural Smart ClimateTM (ACS+) with extra functions:
 - Crisp&Tasty 5 moisture-removal settings
 - O BakePro 5 levels of traditional baking
 - HumidityPro 5 humidity settings
 - O Controllable fan 5 speed settings
- easyDial: all functions are set in one operating level
- Semi-automatic cleaning system
- HygieniCare
- USB port integrated in the control panel
- TriColor indicator ring indicates the current operating status
- Steam generated by injecting water into the oven cavity
- LED lighting in the oven cavity
- Disappearing door with triple glazing: more space and greater safety at work (available optionally at an additional charge)

Standard features

- Cooking methods:
 - Steam (30-130°C) with guaranteed steam saturation
 - Combi-steam (30-250 °C) with automatic moisture control
 - Convection (30-250 °C) with optimized heat transfer
- Operation of easyDial user interface:
 - O Central control unit, Convotherm-Dial (C-Dial)
 - Digital display
- Climate Management
 - Natural Smart ClimateTM (ACS+), HumidityPro, Crisp&Tasty
- Quality Management
 - Airflow Management, BakePro, Multi-point core temperature probe
- Production Management
 - $\circ\quad$ 99 cooking profiles each containing up to 9 steps
 - HACCP data storage
 - USB port
 - Regenerating function regenerates products to their peak level
 - Preheat and cool down function

Standard features

- Cleaning Management:
 - Semi-automatic cleaning system
- HygieniCare:
- Hygienic Handles
- Design:
 - Unit door with triple glazing, safety latch, sure-shut function, venting position and LEDs for oven cavity lighting
 - Steam generated by injecting water into the oven cavity
 - Adjustable appliance feet, from 100 mm to 125 mm
 - o Multi-point core temperature probe
 - Integrated recoil hand shower

 ϵ





Options

Accessories

Convotherm maxx pro easyDial

- 10.20
 10+1 Shelves GN 2/1
- Electric
- Injection/Spritzer
- Disappearing door





Key features

- Natural Smart Climate TM (ACS+) cooking methods: Steam, Combisteam, Convection
- Natural Smart Climate[™] (ACS+) with extra functions:
 - Crisp&Tasty 5 moisture-removal settings
 - BakePro 5 levels of traditional baking
 - HumidityPro 5 humidity settings
 - O Controllable fan 5 speed settings
- easyDial: all functions are set in one operating level
- Semi-automatic cleaning system
- HygieniCare
- USB port integrated in the control panel
- TriColor indicator ring indicates the current operating status
- Steam generated by injecting water into the oven cavity
- LED lighting in the oven cavity
- Disappearing door with triple glazing: more space and greater safety at work (available optionally at an additional charge)

Options

- Cleaning Management ConvoClean: Fully automatic cleaning system, with optional single-dose dispensing
- Disappearing door more space and greater safety at work
- Marine version (see separate datasheet)
- Prison version
- Ethernet interface (LAN)
- Available in various voltages
- Sous-vide probe, external connection
- Core temperature probe, external connection

Accessories

- ConvoLink HACCP and cooking profile management PC software
- ConvoVent 4 condensation hood with grease filter
- ConvoVent 4+ condensation hood with grease and odour filter
- Signal tower external operating-state indicator
- Banquet system (optionally as a package or individually): Plate rack, mobile shelf rack, transport trolley, thermal cover
- Stands in various sizes and designs
- Racks, choice of GN or BM versions (BM = standard baking sheet size)
- Stacking kits
- Care products for the ConvoClean fully automatic cleaning system (multiple and single-dose dispensing)

9769366,00 ENG_GBR 06/21, © 2021 Welbilt. Continuous improvements to the product may mean changes to the specification are made without explicit mention.

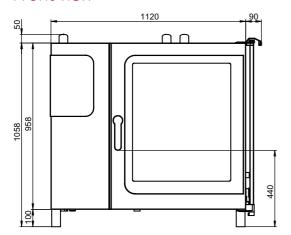


Dimensions

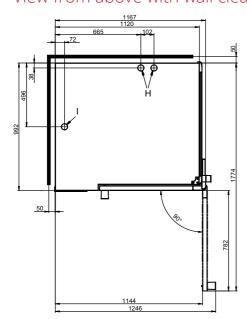
Weights

Views

Front view



View from above with wall clearances



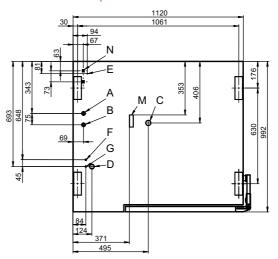
Installation instructions

Absolute tilt of unit in operation*	max. 2° (3.5%)
Clearance from heat sources	min. 500 mm
Recommended clearance for service, left side of unit	min. 500 mm

* Adjustable feet included as standard.

The combi oven must be set up with 3 sides free to provide access for cleaning. As an alternative, use a 150 mm high foot; on request.

Connection points



- A Water connection (for water injection)
- B Water connection (for cleaning, recoil hand shower)
- C Drain connection DN 50
- D Electrical connection
- E Equipotential bonding
- F Rinse-aid connection
- G Cleaning-agent connection
- H Air vent Ø 50 mm
- I Dry air intake \varnothing 50 mm
- M Safety overflow 80 x 25 mm
- N RJ45 Ethernet port

Dimensions and weights

Dimensions including packaging		
Width x Height x Depth	1345 x 1300 x 1140 mm	
Weight		
Empty weight without options* / acces	ssories 184 kg	
Weight of packaging	38 kg	
Safety clearances**		
Rear	50 mm	
Right-hand side (disappearing door pu	shed back) 130 mm	
Left (see installation instructions)	50 mm	
Top***	500 mm	

- * Weight of options 15 kg max.
- ** Required for functionality of appliance.
- *** Depends on type of air ventilation system and nature of ceiling.



Loading Electrical supply

Loading capacity

Max. number of food containers	
GN 1/1*	20+2
GN 2/1*	10+1
600 x 400** baking tray	16
Plates max. Ø 32 cm, Ring spacing 67 mm**	57
Plates max. Ø 32 cm, Ring spacing 80 mm**	48
Maximum loading weight	
GN 1/1 / 600 x 400	
Per combi oven	100 kg
Per shelf level	15 kg

- * Matching rack included as standard.
- ** Matching rack available as an accessory.

Electrical supply

3N~ 400V 50/60Hz*	
Rated power consumption	33.7 kW
Rated current	48.7 A
Fuse rating	50 A
RCD (GFCI), single-phase frequency converter	Type A/B
Recommended conductor cross-section	5G16
3~ 230V 50/60Hz*	
Rated power consumption	33.4 kW
Rated current	84.0 A
Fuse rating	100 A
RCD (GFCI), single-phase frequency converter	Type A/B
Recommended conductor cross-section	4G35
3~ 200V 50/60Hz*	
Rated power consumption	33.4 kW
Rated current	96.6 A
Fuse rating	100 A
RCD (GFCI), single-phase frequency converter	Type A/B
Recommended conductor cross-section	4G35
3~ 400V 50/60Hz*	
Rated power consumption	33.7 kW
Rated current	48.7 A
Fuse rating	50 A
RCD (GFCI), three-phase frequency converter	Туре В
Recommended conductor cross-section	5G16

 $[\]ensuremath{^{\star}}$ Connection to energy optimization system included as standard.



Water

Emissions

Water connection

Water supply

Water supply 2 x G 3/4" fixed connection,

optionally including connecting pipe

(min. DN13 / 1/2")

150 - 600 kPa (1.5 - 6 bar) Flow pressure

Appliance drain

Funnel drain with P-trap Drain version

(recommended) or fixed connection

DN 50 (min. internal Ø: 46 mm) Type

Slope for drain pipe min. 3.5% (2°)

Water quality

Water-supply connection A* for water injection

Drinking water, typically soft water General requirements

(install water treatment system if

necessary)

General hardness 4 - 7 °dh / 70 - 125 ppm /

7 - 13 °TH / 5 - 9 °e

Water-supply connection B* for cleaning, recoil hand shower

General requirements

General hardness 4 - 20 °dh / 70 - 360 ppm /

7 - 35 °TH / 5 - 25 °e

Drinking water, typically hard water

Water-supply connections A, B*

6.5 - 8.5 pH value Cl- (chloride) max. 60 mg/l Cl₂ (free chlorine) max. 0.2 mg/l SO₄²⁻ (sulphate) max. 150 mg/l max. 0.1 mg/l Fe (iron) SiO₂ (silicate) max. 13 mg/l max. 0.2 mg/l NH₂Cl (monochloramine) Temperature max. 40 °C

Water consumption

Electrical conductivity

Water-supply connection A*	
Ø Consumption for cooking	7.4 l/h
Max. consumption	0.6 l/min
Water-supply connections A, B	
Ø Consumption for cooking**	11.1 l/h
Max. water flow rate	15 l/min

min. 20 μS/cm

PLEASE NOTE: See diagram of connection points, page 2.

Emissions

Dissipated heat*	
Latent heat	4700 kJ/h / 1.31 kW
Sensible heat	5100 kJ/h / 1.42 kW
Waste water temperature	max. 80 °C
Noise during operation	max. 70 dBA

^{*} The dissipated heat values were measured as per DIN 18873-1 "Methods for measuring the energy use of equipment for commercial kitchens — Part 1".

The type and frequency of appliance usage are decisive for the specification of an air conditioning and ventilation system. These values can be higher than the values indicated for dissipated heat. Guide values can be found in the technical literature, e.g. in VDI 2052.

Please consult your specialized design engineer for planning an air conditioning and ventilation system.

^{*} See diagram of connection points, page 2.

^{*} Values for selecting the capacity of the water treatment system.

^{**} Including water used for cooling the wastewater.



ACCESSORIES

(Please refer to the Accessories brochure for detailed information)

Stacking kit

Permitted combination 6.20 on 10.20

For a combination of two electric appliances
Select "Stacking kit for Convotherm 4 electric appliances"

For a combination of one electric appliance and one gas appliance

in the stacking kit

Select "Stacking kit for Convotherm 4 electric appliances" if:

Bottom combi oven EB/ES
Top combi oven GB/GS

Select "Stacking kit for Convotherm 4 gas appliances" if:

Bottom combi oven GB/GS
Top combi oven EB/ES

ACCESSORIES

Safety clearance above**

Electrical supply

Condensation hood ConvoVent 4*

Electrical supply
Rated voltage 1N~ 200-240V 50/60Hz
Rated power consumption 130-260 W
Rated current 1.0-1.9 A
Fuse rating 2.5 A

Dimensions excluding packaging
Width x Height x Depth 1122 x 240 x 1285 mm
Weight excluding packaging 96 kg

* Condensation hoods specially designed for stacking kits are available.

500 mm

** Depends on type of air ventilation system and nature of ceiling.

Condensation hood ConvoVent 4+*

Rated voltage 1N~ 200-240V 50/60Hz
Rated power consumption 130-260 W
Rated current 1.0-1.9 A
Fuse rating 2.5 A
Dimensions excluding packaging
Width x Height x Depth 1122 x 373 x 1285 mm
Weight excluding packaging 119 kg
Safety clearance above** 500 mm

- * Condensation hoods specially designed for stacking kits are available.
- ** Depends on type of air ventilation system and nature of ceiling.

Please observe the following points:

- This document is to be used solely for planning purposes.
- Please refer to the Installation manual for further technical data and guidance on installation and positioning.

