

# Combi oven

# Project \_\_\_\_\_\_\_ Item \_\_\_\_\_ Quantity \_\_\_\_\_ FCSI section \_\_\_\_\_ Approval \_\_\_\_\_\_ Date \_\_\_\_\_

# Convotherm maxx pro easyTouch

**6.10** 

6+1 Shelves GN 1/1

- Gas
- Injection/Spritzer
- Right-hinged door





# Key features

- Natural Smart Climate<sup>™</sup> (ACS+) cooking methods: Steam, Combisteam, Convection
- Natural Smart Climate<sup>™</sup> (ACS+) with extra functions:
  - Crisp&Tasty 5 moisture-removal settings
  - O BakePro 5 levels of traditional baking
  - HumidityPro 5 humidity settings
  - O Controllable fan 5 speed settings
- easyTouch 10" TFT HiRes glass touch display (capacitive)
- ConvoClean+ fully automatic cleaning system with eco, regular and express modes – with optional single-dose dispensing
- HygieniCare
- WiFi and Ethernet interface (LAN)
- USB port integrated in the control panel
- TriColor indicator ring indicates the current operating status
- Steam generated by injecting water into the oven cavity
- LED lighting in the oven cavity
- Appliance door with triple glazing, right-hinged

### Standard features

- Cooking methods:
  - Steam (30-130°C) with guaranteed steam saturation
- Combi-steam (30-250 °C) with automatic moisture control
- Convection (30-250 °C) with optimized heat transfer
- Operation of easyTouch user interface:
  - 10" TFT HiRes glass touch display (capacitive)
  - o Smooth-action, quick-reacting scrolling function
  - Natural Smart Climate<sup>TM</sup> (ACS+)
- Climate Management
  - Natural Smart Climate<sup>TM</sup> (ACS+), HumidityPro, Crisp&Tasty
- Quality Management
  - Airflow Management, BakePro, Multi-point core temperature probe, Preheat and cool down function
- Production Management
  - $\circ\quad$  Automatic cooking with Press&Go with up to 399 profiles
  - $\,^{\circ}\,\,$  Integrated cookbook with 7 different categories
  - TrayTimer load management for different products at the same time (manual mode)
  - TrayView Load management for automatic cooking of different products using Press&Go
  - o Favorites management
  - HACCP data storage
  - USB port
  - o ecoCooking energy-save function
  - LT cooking (low-temperature cooking) / Delta-T cooking
  - $\circ$   $\;$  Cook&Hold cook and hold in one process
  - Auto Start
  - Regenerate+ flexible multi-mode rethermalization function with preselect

#### Standard features

- Cleaning Management:
  - Convoclean+: Fully automatic cleaning system
  - Quick access to individually created and saved cleaning profiles
  - Cleaning Scheduler
  - FilterCare Interface
- HygieniCare:
  - Hygienic Steam Function
  - Hygienic Handles
  - SteamDisinfect
- Design:
  - Unit door with triple glazing, safety latch, sure-shut function, venting position, right-hinged and LEDs for oven cavity lighting
  - Steam generated by injecting water into the oven cavity
  - $\circ~$  Adjustable appliance feet, from 100 mm to 125 mm
  - Multi-point core temperature probe
  - Integrated recoil hand shower

 $\epsilon$ 





# **Options**

#### Accessories

# Convotherm maxx pro easyTouch

**6.10** 

6+1 Shelves GN 1/1

- Gas
- Injection/Spritzer
- Right-hinged door





# Key features

- Natural Smart Climate<sup>™</sup> (ACS+) cooking methods: Steam, Combisteam, Convection
- Natural Smart Climate<sup>TM</sup> (ACS+) with extra functions:
  - Crisp&Tasty 5 moisture-removal settings
  - O BakePro 5 levels of traditional baking
  - HumidityPro 5 humidity settings
  - O Controllable fan 5 speed settings
- easyTouch 10" TFT HiRes glass touch display (capacitive)
- ConvoClean+ fully automatic cleaning system with eco, regular and express modes – with optional single-dose dispensing
- HygieniCare
- WiFi and Ethernet interface (LAN)
- USB port integrated in the control panel
- TriColor indicator ring indicates the current operating status
- Steam generated by injecting water into the oven cavity
- LED lighting in the oven cavity
- Appliance door with triple glazing, right-hinged

# **Options**

- Disappearing door more space and greater safety at work (see separate datasheet)
- Quality Management: ConvoSmoke built-in food-smoking function (HotSmoke)
- ConvoGrill with grease management function (on request)
- Steam and vapour removal built-in condensation module (on request)
- maxx pro BAKE (see separate datasheet)
- Prison version
- Available in various voltages
- Sous-vide probe, external connection
- Core temperature probe, external connection

#### Accessories

- Production Management: kitchenconnect® (WiFi/LAN), network solution from Welbilt for updating and monitoring appliances from anywhere
- Signal tower external operating-state indicator
- Banquet system (optionally as a package or individually): Plate rack, mobile shelf rack, transport trolley, thermal cover
- Stands in various sizes and designs
- Racks, choice of GN or BM versions (BM = standard baking sheet size)
- Stacking kits
- Care products for the ConvoClean+ fully automatic cleaning system (multiple and single-measure dispensing)

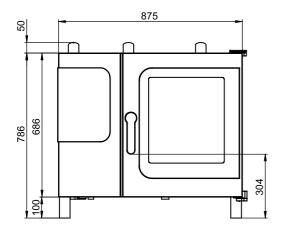


# **Dimensions**

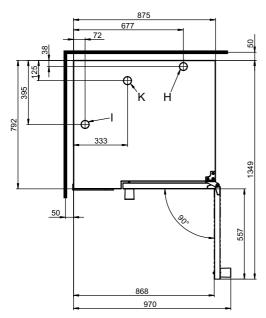
# Weights

# **Views**

# Front view



# View from above with wall clearances



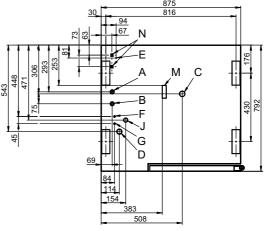
# Installation instructions

Absolute tilt of unit in operation*	max. 2° (3.5%)
Clearance from heat sources	min. 500 mm
Recommended clearance for service, left side of unit	min. 500 mm

\* Adjustable feet included as standard.

The combi oven must be set up with 3 sides free to provide access for cleaning. As an alternative, use a 150 mm high foot; on request.

# Connection points



- A Water connection (for water injection)
- B Water connection (for cleaning, recoil hand shower)
- C Drain connection DN 50
- D Electrical connection
- E Equipotential bonding
- F Rinse-aid connection
- G Cleaning-agent connection
- H Air vent Ø 50 mm
- l Dry air intake ∅ 50 mm
- J Gas supply
- K Exhaust outlet Ø 50 mm
- M Safety overflow 80 x 25 mm
- N RJ45 Ethernet port

# Dimensions and weights

Dimensions including packaging		
Width x Height x Depth	1100 x 102	25 x 940 mm
Weight		
Empty weight without options* / a	ccessories	117 kg
Weight of packaging		25 kg
Safety clearances**		
Rear		50 mm
Right		50 mm
Left (see installation instructions)		50 mm
Top***		1000 mm

- \* Weight of options 15 kg max.
- \*\* Required for functionality of appliance.
- \*\*\* Depends on type of air ventilation system and nature of ceiling.



# Loading

# **Electrical supply**

# Gas

# Loading capacity

Max. number of food containers		
GN 1/1*	6+1	
600 x 400** baking tray	5	
Plates max. Ø 32 cm, Ring spacing 65 mm**	20	
Plates max. Ø 32 cm, Ring spacing 78 mm**	15	
Maximum loading weight		
GN 1/1 / 600 x 400		
Per combi oven	30 kg	
Per shelf level	15 kg	
* Matching rack included as standard.		

# Electrical supply

 $\ensuremath{^{\star\star}}$  Matching rack available as an accessory.

1N~ 230V 50/60Hz	
Rated power consumption	0.6 kW
Rated current	2.3 A
Fuse rating	16 A
RCD (GFCI), single-phase frequency converted	Type A/B
Recommended conductor cross-section*	3G2.5
1N~ 100V 50/60Hz	
Rated power consumption	0.5 kW
Rated current	5.2 A
Fuse rating	16 A
RCD (GFCI), single-phase frequency converter Type A/B	
Recommended conductor cross-section*	3G2.5

 $<sup>{}^{\</sup>star}$  Recommended conductor cross-section for wires laid uncovered in air up to 5 m in length.

# Gas data

Operating materials	Natural gas, LPG
Exhaust gas extraction system	Air conditioning system with safety shutdown
Connection to gas supply	R 3/4"
Supply flow pressure (CE compliant)	
Natural gas 2H (E)	20 (17 - 25) mbar
Natural gas 2L (LL)	20/25 (18 - 30) mbar
Liquefied gas 3B/P	29/37/50 (25 - 57.5) mbar
Propane 3P	29/37/50 (25 - 57.5) mbar
Heat output	
Natural gas 2H (E)	
Convection burner	11 kW
Natural gas 2L (LL)	
Convection burner	10.5 kW
Propane 3P*	
Convection burner	11.5 kW
Gas consumption	
Natural gas 2H (E)	1.2 m³/h
Natural gas 2L (LL)	1.4 m³/h
Propane 3P / liquefied gas 3B/P	0.9 kg/h
Exhaust gas output rate	
Natural gas, LPG	max. 51 m³/h

<sup>\*</sup>The heat output is up to 15% higher with 3B/P LPG.



#### Water

## **Emissions**

#### Water connection

Water supply

Water supply 2 x G 3/4" fixed connection,

optionally including connecting pipe

(min. DN13 / 1/2")

150 - 600 kPa (1.5 - 6 bar) Flow pressure

Appliance drain

Funnel drain with P-trap Drain version

(recommended) or fixed connection

DN 50 (min. internal Ø: 46 mm) Type

Slope for drain pipe min. 3.5% (2°)

# Water quality

Water-supply connection A\* for water injection

Drinking water, typically soft water General requirements

(install water treatment system if

Drinking water, typically hard water

necessary)

General hardness 4 - 7 °dh / 70 - 125 ppm /

7 - 13 °TH / 5 - 9 °e

Water-supply connection B\* for cleaning, recoil hand shower

General requirements

General hardness

4 - 20 °dh / 70 - 360 ppm / 7 - 35 °TH / 5 - 25 °e

Water-supply connections A, B\*

6.5 - 8.5 pH value Cl- (chloride) max. 60 mg/l Cl<sub>2</sub> (free chlorine) max. 0.2 mg/l SO<sub>4</sub><sup>2-</sup> (sulphate) max. 150 mg/l max. 0.1 mg/l Fe (iron) SiO<sub>2</sub> (silicate) max. 13 mg/l NH<sub>2</sub>Cl (monochloramine) max. 0.2 mg/l Temperature max. 40 °C Electrical conductivity min. 20 μS/cm

## Water consumption

Water-supply connection A*	
Ø Consumption for cooking	2.3 l/h
Max. consumption	0.6 l/min
Water-supply connections A, B	
Ø Consumption for cooking**	3.5 l/h
Max. water flow rate	15 l/min

<sup>\*</sup> Values for selecting the capacity of the water treatment system.

PLEASE NOTE: See diagram of connection points, page 2.

#### **Emissions**

Dissipated heat*	
Latent heat	2100 kJ/h / 0.58 kW
Sensible heat	3500 kJ/h / 0.97 kW
Waste water temperature	max. 80 °C
Noise during operation	max. 70 dBA

<sup>\*</sup> The dissipated heat values were measured as per DIN 18873-1 "Methods for measuring the energy use of equipment for commercial kitchens — Part 1".

The type and frequency of appliance usage are decisive for the specification of an air conditioning and ventilation system. These values can be higher than the values indicated for dissipated heat. Guide values can be found in the technical literature, e.g. in VDI 2052.

Please consult your specialized design engineer for planning an air conditioning and ventilation system.

<sup>\*</sup> See diagram of connection points, page 2.

<sup>\*\*</sup> Including water used for cooling the wastewater.



# **ACCESSORIES**

(Please refer to the Accessories brochure for detailed information)

# Stacking kit

Permitted combinations 6.10 on 6.10

6.10 on 10.10

For a combination of two gas appliances

Select "Stacking kit for Convotherm 4 gas appliances"

For a combination of one electric appliance and one gas appliance in the stacking kit

Select "Stacking kit for Convotherm 4 electric appliances" if:

Bottom combi oven EB/ES GB/GS Top combi oven

Select "Stacking kit for Convotherm 4 gas appliances" if:

GB/GS Bottom combi oven EB/ES Top combi oven

Please observe the following points:

- This document is to be used solely for planning purposes.
- Please refer to the Installation manual for further technical data and guidance on installation and positioning.

